Print

BABIES > BREASTFEEDING > PUMPING & STORING

Guidelines for Taking Breast Milk on an Airplane

By Melissa Kotlen Reviewed by Rebecca Agi, MS, IBCLC on August 30, 2020



As if the frustrations of air travel weren't bad enough, airports have restrictions on how much liquid you can take with you through their security checkpoints and onto airplanes. Of course, this is for everyone's safety as liquid explosives pose a serious threat to aircraft carriers. Here's the good news, though. However annoyed you are that you have to toss your Poland Spring 16-ouncer, your breast milk is good to go.

Take on an Airplane Different countries have different regulations when it comes to how much breast_milk you can bring with you when you travel on an airplane.

The Quantity of Breast Milk You Can You

United States: In the US, the Transportation Security Administration (TSA)

is responsible for screening passengers and bags at the airport. Typically,

the TSA allows you to carry liquids in your carry-on baggage if they're in containers that are 3.4 ounces (100 ml) or less, and all the containers fit into one see-through quart-sized zipper bag. However, the liquid rule is a bit different when it comes to <u>feeding infants and children</u>. This is the category that breast milk falls into. Parents who are flying (with or without their child) can bring breast

milk in quantities greater than 3.4 ounces or 100 milliliters onto the plane in their carry-on, as long as they declare it for inspection at the security checkpoint. The TSA Security Officers will examine your containers. They also have the

right to test all liquids for explosives. But, even though security will inspect

your breast milk, they will not ask you or your child to taste it.

Other Countries: In the United Kingdom, you can also travel on an airplane with breast milk in your hand luggage. Depending on the length of your flight and the age of your child, you will most likely need more than 100 milliliters and a quart-sized bag worth of bottles. That's OK. You can bring what you need, but each container cannot hold more than 2000 mLs. You may also take liquid breast milk in your hand luggage if your child is not with you. However, if you have frozen_breast_milk, you will have to place it in your checked or hold luggage.

problems at the airport, check the screening process for the airports you will be using before you travel.

Other European countries have similar restrictions. To avoid confusion and

When traveling with your infant or toddler, in the absence of suspicious activity or items, you can bring your breast milk through the airport security checkpoint if you perform the following:

Airport Security Checkpoint

Traveling With Breast Milk Through the

• Separate your breast milk from all the other liquids, gels, and aerosols in your carry-on bag.

Tell the security officer at the security checkpoint that you have

- breast milk to carry on to the airplane. Once you reach the X-ray machine, have your breast milk out and
- ready for additional inspection. The FDA has stated that foods or medications that have been through the X-ray machine are not harmful. • If you're in the US, containers of frozen milk may be checked by just
- further examination. You may be asked to open the container of breast milk and pour some out to test for explosives. • If the security officer must touch the <u>breast milk bottles</u>, you can request that he or she put on a clean pair of gloves.

looking at them. Fresh, thawed, or slushy milk may be subject to

- If you do not want your breast milk to be opened or put through the X-ray machine, let security know. The TSA will have to clear the
- liquid, you, and your traveling party through other screening methods. You should try to bring only as much breast milk in your carry-on that you will need to reach your destination. Try to avoid packing a

lot of extra bottles in your carry-on.

- If you need to <u>pack your breast milk in a small cooler</u> with ice packs or frozen gel freezer packs, these items are allowed when traveling in the US. Keep in mind that frozen and partially frozen breast milk will also go through the screening process. A small cooler for your breast
- milk should not count as an extra bag when boarding the plane. In addition to breast milk, you can also bring baby food, juice, and infant formula along on your journey in a carry-on bag or diaper bag. All of these items are subject to the same screening.

Breast Milk in Your Checked Luggage

When packing your carry-on bag, you should bring the amount of breast milk and formula that you will need for the duration of your flight and the time you'll spend waiting at the airport. It's understandable to take a little

extra because it's always wise to plan for a delay. However, you probably do not need a week's worth of breast milk for a day at the airport. So, any additional breast milk or formula can be packed in your checked baggage or hold luggage. If you're traveling outside the US,

you should also pack frozen breast milk in your hold luggage and check it at

the airport. Edited by **Donna Murray Related:** Advice for Airplane Travel With Babies

Article Sources (+)

Was this page helpful?



Advertisement

OCEANOGRÀFIC

VALÈNCIA





Advertisement

Advertisement





BABIES

BABIES

BABIES

Bags of 2020

By Verywell Family Editors

Does Your Baby Need

Vitamin Supplements

After Being Breastfed?

Medically reviewed by Meredith Shur,



WHNP-BC

Tips on How to Travel

By Robin Elise Weiss, PhD, MPH

Winter

Safely With a Baby



How to Ship Breast Milk: A Step-By-Step Guide Medically reviewed by Meredith Shur, MD

BABIES What Affects the Taste of Breast Milk? Medically reviewed by Meredith Shur,

BABIES

Increase Breast Milk Medically reviewed by Meredith Shur, MD

fabricante y ahorra hasta un 80%.

How to Use a

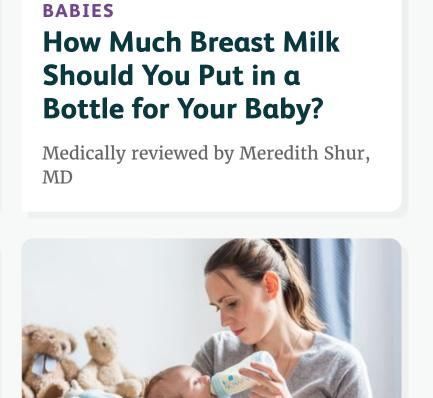
invierno

Nebulus

BABIES

invierno

Galactagogue to





Comprar >

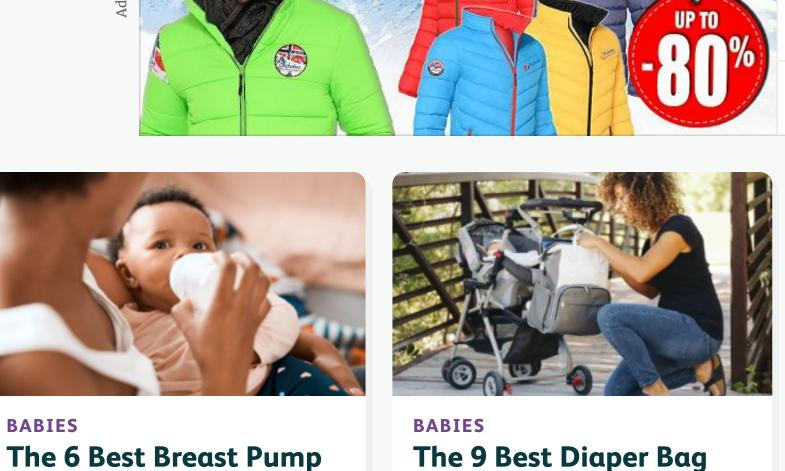
BABIES

BABIES

Exclusive Pumping,

Formula, and Bottle

BABIES



BABIES

Backpacks in 2020 Fact checked by Ashley Hall

BABIES

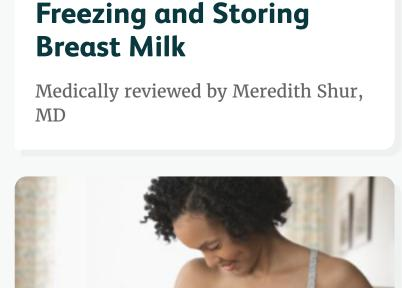
Working Mothers of

Babies May Have to

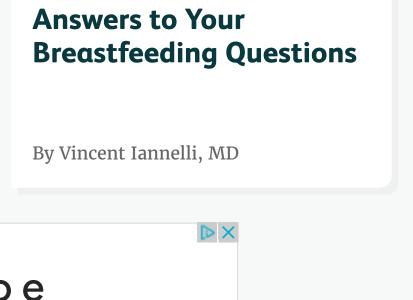
Pump While at Work

Medically reviewed by Meredith Shur,

BABIES How to Properly Store Fresh, Frozen, or Thawed **Breast Milk** Medically reviewed by Meredith Shur, MD



A Step-by-Step Guide to





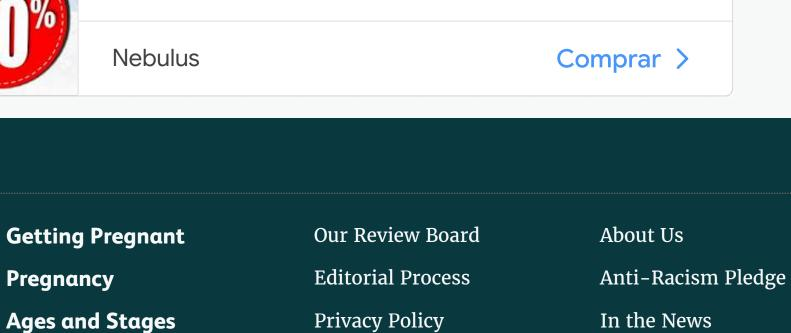
Medically reviewed by Meredith Shur, Nebulus: Moda otoño e

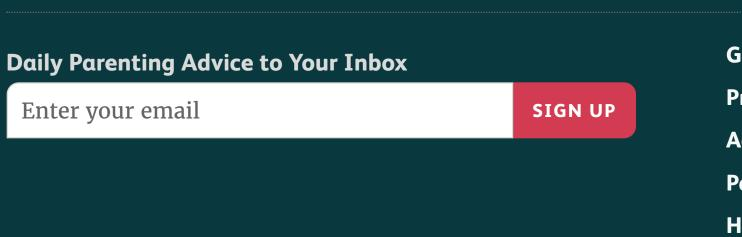
fabricante y ahorra hasta un 80%.

Can You Add More Breast

Milk to a Frozen Bottle?

Compra moda de Nebulus directamente del





Parenting Healthy Kids News **Visit our other Verywell sites:** verywell health

Privacy Policy **Cookie Policy** Terms of Use California Privacy Notice verywellfit verywell mind

Advertise Careers Contact

© 2020 About, Inc. (Dotdash) — All rights reserved

Follow Us

use of cookies.

Certified Privacy
Powered by TrustArc

•dash Verywell Family is part of the <u>Dotdash</u> publishing family. Verywell Family uses cookies to provide you with a great user experience. By using Verywell Family, you accept our X